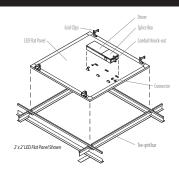
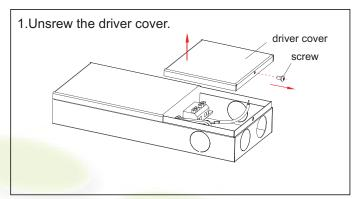


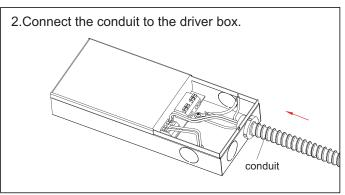
#### **C SERIES INSTALLATION**

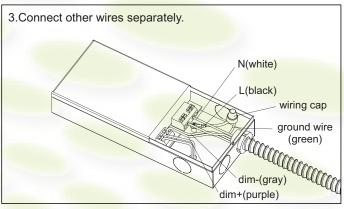
\*Consult Factory for Dimensions

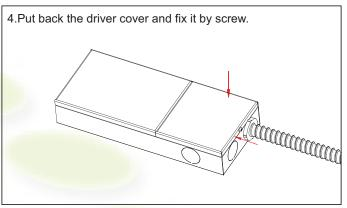
Consult Specification Sheets for ordering options, construction and performance specifications, dimensional data and listings.



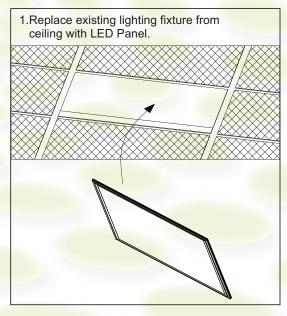


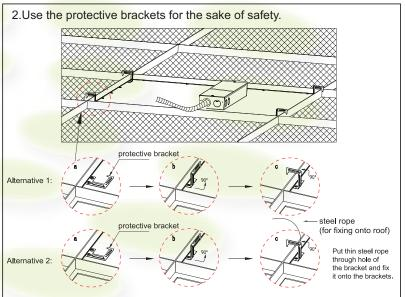






## Recessed Installation

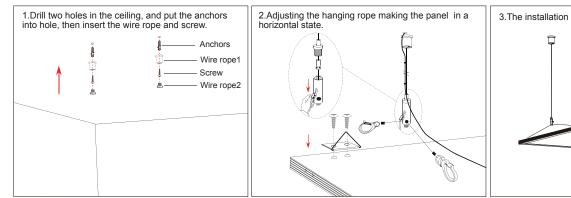






#### **C SERIES INSTALLATION**

### Suspension kit Installation





Note: 2\*2ft: 2 pcs suspension kits needed for installation. 1\*4ft: 3pcs supsention kits needed for installation.

# Warning

- \* LED Panels are not suitable for using in wet loations
- \* Please keep the LED Panel away from any corrosive substance, and please use dry cloth when you clean it
- \* LED Panel can only be installed by a qualified electrician.
- \* Before installation or maintenance, please disconnect the power to prevent electric shock.

(Note: Suspending installation method is not suitable to be used for products with dimensions of 1212\*603mm.)